
# BENCHMARK COLLECTION

3DL doors, drawer fronts, accessories and components









# What sets us apart

Over seventy different colors. Twenty different profiles. Matching backs. Those are the kinds of options, combined with an industry-leading, four-day turnaround time and competitive pricing, that make JB Cutting a valuable partner for thermofoil doors, drawer fronts, furniture and display components.

### Built better.

Established in the early 70's as a finished cabinet company specializing in kitchen cabinetry, we bring a unique skill set to the business of component manufacturing. Our strong cabinet-making background allows us to knowledgeably assist you throughout the ordering and engineering process. Not only that, our years of experience partnered with the latest developments in technology, materials and processes deliver a wealth of innovative, 3-D laminated products. As well as the creativity, flexibility, reliability and superior service that go along with them.

# Delivered sooner.

With a four-day lead-time, excellent partners from the 3-D laminate and glue companies and an experienced and stable workforce, delivery isn't an issue for us. We know what we need to do to get the job done right and on time. In fact, we pride ourselves on delivering the highest quality thermofoil components at an industry-leading pace.

### Designed to sell.

Models, designs, profiles, colors, finishes... glazing, mullions, multiple panels... lazy susans, crown molding, valances, flutes, wine racks...we make it easy for you and your customers to get exactly what's wanted.

### Five-year guarantee.

JB Cutting, Inc. will guarantee its thermoformed components for a period of five years from the date of purchase. This guarantee is limited to raw materials or manufacturing defects only. Normal wear, improper installations, misuse, negligence or exposures to extreme heat are excluded from this warranty. If a failure in raw materials or manufacturing is determined, JB Cutting, Inc. will repair or replace this product only. We will not be responsible for any cost incurred indirectly for labor, transportation or inconvenience.







# **HOW TO ORDER THERMOFOIL PARTS**

JB Cutting strives to make ordering as easy as possible. If you have questions at any time, please contact our customer service representatives. They'll be happy to assist and are certain to make your ordering experience seamless. After all, at JB Cutting you're more than a customer, you're a partner!

- Orders can be faxed, e-mailed or placed via our website 24 hours a day. We do not take orders over the phone. We ALWAYS confirm your order via e-mail or fax. Please check your order carefully.
- If the ship date is blank, we will assign one based on the best lead time possible.
- We record all sizes width by height. Door grain runs in the height and drawer grain runs in the width. Orders can be submitted in millimeters; our software will convert to inches. Please don't mix inches and millimeters.

#### Metric conversion: 1 inch = 25.4 mm

- Back color must be specified on the order form. Nonstock colors are more expensive than stock colors.
   See pricing for stock matching backs.
- Drilling your doors for hinges is an option. See inserts for more details.
- When ordering drawer fronts; please specify slab (no inside profile) or routered (with inside profile).

Standard drawer front grain is horizontal. Please specify vertical grain if needed.

- Routered drawer fronts have reduced rails on the top and the bottom. Standard drilling for drawers features 3 handle holes (centered) and 25mm cam holes on a 32mm system according to inside profile.
- Mullion doors are routered for either adhesive-type or gasket-type installation, so please note on the order form which routering you would like. All visible MDF core on mullions is painted black, almond or white at an additional cost.
- Double panel doors are made with equal panels at no additional charge. Variable and triple panels can be produced at an additional cost. Please provide detailed drawings when ordering.
- All thermofoil parts are priced at a minimum of one square foot.
- Rush orders are available at an additional charge.

When ordering doors we need these three elements:

- 1 "B" CODE | Denotes Style For example, square (B200), arch (B300), etc.
- 2 "N" CODE | Denotes Inside Profile
- 3 "S" CODE | Denotes Outside Profile



Order by fax, e-mail or web. Fax: 586.468.4861 | E-mail: doororders@jbcutting.com | Website: www.jbcutting.com

# **Outside Profiles**

SO1 OGEE EDGE

**SO2** LARGE BEVEL

SO3 SMALL BEVEL

**SO4** 1/8" ROUNDOVER

SO5 1/4" ROUNDOVER

**SO6** 1/2" ROUNDOVER

**SO7** 3 STEP BEVEL

**SO8** 90 DEGREE EDGE

**SO9** UNDERCUT

S11 BLEND

**\$14** OGEE BLEND


### **Profiles**

Contemporary

# N000

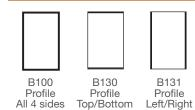



N205



B100 | N000 | S06 Pictured in Hardrock Maple

### Styles available

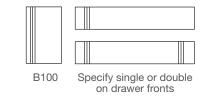




B110 | N205 | S06 Pictured in Desert Glow

#### riotarea in Besert Glow

# Styles available



### Minimum door sizes

B100	1"	Х	1"
B130	1"	Х	1"
B131	1"	Х	1"

# Minimum door sizes

B110	5"	Χ	3"
The margin from the edge to the flucture of th			

| 2 |

# N200

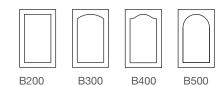
Note: this profile features round corners





B200 | N200 | S01 Pictured in Hardrock Maple

### Styles available



### Minimum door sizes

B200	8-1/16" x 8-1/16"
B300	8-13/16" x 8-1/16"
B400	9-13/16" x 8-1/16"
B500	8-13/16" x 8-1/16"

Above minimum door sizes leave a 3/4" center rail and 2-1/4" equal margins.

#### Minimum routered drawer size

8-1/16" x 5-1/2"

Above minimum drawer size leaves a 1/2" center rail. Drawers feature reduced horizontal rails.

Grain is horizontal unless specified.

N201

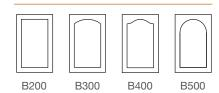
Note: this profile features round corners





B200 | N201 | S01 Pictured in Desert Glow

### Styles available



## Minimum door sizes

B200	8-1/8" x 8-1/8"
B300	8-7/8" x 8-1/8"
B400	9-7/8" x 8-1/8"
B500	8-7/8" x 8-1/8"

Above minimum door sizes leave a 3/4" center rail and 2-1/4" equal margins.

#### Minimum routered drawer size

8-1/8" x 5-7/8"

Above minimum drawer size leaves a 1/2" center rail. Drawers feature reduced horizontal rails.

Grain is horizontal unless specified.

N202

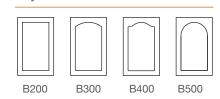
Note: this profile features round corners





B200 | N202 | S01 Pictured in Wilson Cherry

### Styles available



### Minimum door sizes

B200	7-7/8" x 7-7/8"
B300	8-5/8" x 7-7/8"
B400	9-5/8" x 7-7/8"
B500	8-5/8" x 7-7/8"

# Above minimum door sizes leave a 3/4" center rail and 2-1/4" equal margins.

#### Minimum routered drawer size

7-7/8" x 5-5/8"

Above minimum drawer size leaves a 1/2" center rail. Drawers feature reduced horizontal rails.

Grain is horizontal unless specified.

N300

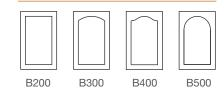
Note: this profile features square corners





B200 | N300 | S01 Pictured in Sable Glow

### Styles available



### Minimum door sizes

B200	8-1/8" x 8-1/8"
B300	8-7/8" x 8-1/8"
B400	9-7/8" x 8-1/8"
B500	8-7/8" x 8-1/8"

Above minimum door sizes leave a 3/4" center rail and 2-1/4" equal margins.

### Minimum routered drawer size

8-1/8" x 5-7/8"

Above minimum drawer size leaves a 1/2" center rail. Drawers feature reduced horizontal rails.

Grain is horizontal unless specified.

N301

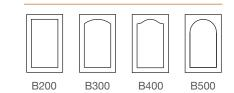
Note: this profile features square corners





B200 | N301 | S01 Pictured in Hardrock Maple

### Styles available



#### Minimum door sizes

B200	8-1/8"	X	8-1/8"
B300	8-7/8"	X	8 - 1/8"
B400	9-7/8"	X	8-1/8"
B500	8-7/8"	Х	8-1/8"

Above minimum door sizes leave a 3/4" center rail and 2-1/4" equal margins.

#### Minimum routered drawer size

8-1/8" x 5-7/8"

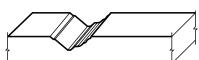
Above minimum drawer size leaves a 1/2" center rail. Drawers feature reduced horizontal rails.

Grain is horizontal unless specified.

N400

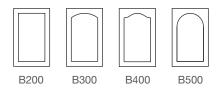
Note: this profile features square corners





B200 | N400 | S01 Pictured in Desert Glow

### Styles available



#### Minimum door sizes

B200	7" x 7"
B300	7-3/4" x 7"
B400	8-3/4" x 7"
B500	7-3/4" x 7"

Above minimum door sizes leave a 3/4" center rail and 2" equal margins.

#### Minimum routered drawer size

7" x 4-3/4"

Above minimum drawer size leaves a 1/2" center rail. Drawers feature reduced horizontal rails.

Grain is horizontal unless specified.

# N401

Note: this profile features square corners





B200 | N401 | S01 Pictured in Wilson Cherry

### Styles available



## Minimum door sizes

B200	7-1/2" x 7-1/2"
B300	8-1/4" x 7 - 1/2"
B400	9-1/4" x 7 - 1/2"
B500	8-1/4" x 7 - 1/2"

Above minimum door sizes leave a 3/4" center rail and 2-1/4" equal margins.

#### Minimum routered drawer size

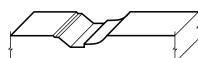
7-1/2" x 4-3/4"

Above minimum drawer size leaves a 1/2" center rail. Drawers feature reduced horizontal rails. Grain is horizontal unless specified.



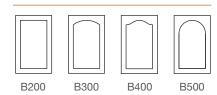
Note: this profile features square corners





B200 | N402 | S01 Pictured in Rustic Cherry

### Styles available



## Minimum door sizes

B200	8-1/8" x 8-1/8"
B300	8-7/8" x 8-1/8"
B400	9-7/8" x 8-1/8"
B500	8-7/8" x 8-1/8"

Above minimum door sizes leave a 3/4" center rail and 2-1/4" equal margins.

#### Minimum routered drawer size

8-1/8" x 5-7/8"

Above minimum drawer size leaves a 1/2" center rail. Drawers feature reduced horizontal rails. Grain is horizontal unless specified.

# N500

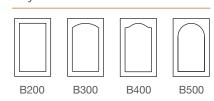
Note: this profile features slightly rounded corners





B200 | N500 | S01 Pictured in Cherry Blossom

### Styles available



#### Minimum door sizes

B200	8-1/4" x 8-1/4"
B300	9" x 8 - 1/4"
B400	10" x 8 - 1/4"
B500	9" x 8 - 1/4"

#### Minimum routered drawer size

Above minimum door sizes leave a 3/4" center

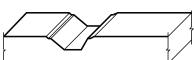
rail and 2-1/4" equal margins.

8-1/4" x 6" Above minimum drawer size leaves a 1/2" center rail. Drawers feature reduced horizontal rails. Grain is horizontal unless specified.

# N501

Note: this profile features square corners





B200 | N501 | S01 Pictured in Tawny Port

### Styles available



### Minimum door sizes

B200	8-1/2" x 8-1/2'
B300	9-1/4" x 8-1/2'
B400	10-1/4" x 8-1/2'
B500	9-1/4" x 8-1/2'

Above minimum door sizes leave a 3/4" center rail and 2-1/4" equal margins.

### Minimum routered drawer size

8-1/2" x 6-3/8" Above minimum drawer

size leaves a 1/2" center rail. Drawers feature reduced horizontal rails. Grain is horizontal unless specified.

# N504

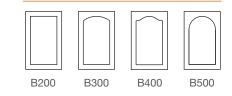
Note: this profile features slightly rounded corners





B200 | N504 | S01 Pictured in Bliss

### Styles available



#### Minimum door sizes

B2	200	8-3/4"	x 8-3/4"
B3	800	9-1/2"	x 8-3/4"
B4	100	10-1/2"	x 8-3/4"
B5	500	9-1/2"	x 8-3/4"

Above minimum door sizes leave a 3/4" center rail and 2-1/4" equal margins.

#### Minimum routered drawer size

8-3/4" x 6-3/8"

Above minimum drawer size leaves a 1/2" center rail. Drawers feature reduced horizontal rails. Grain is horizontal unless specified.

# N507

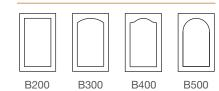
Note: profile features square corners





B200 | N507 | S01 Pictured in Sable Glow

### Styles available



### Minimum door sizes

B200	8-1/4" x 8-1/4"
B300	9" x 8 - 1/4"
B400	10" x 8 - 1/4"
B500	9" x 8 - 1/4"

Above minimum door sizes leave a 3/4" center rail and 2-1/4" equal margins.

#### Minimum routered drawer size

8-1/4" x 6" Above minimum drawer size leaves a 1/2" center rail. Drawers feature

reduced horizontal rails.

Grain is horizontal unless specified.

# N701





B200 | N701 | S01 Pictured in Diva

### Styles available



B200

### Minimum door sizes

B200 8-1/4" x 8-1/4"

Above minimum door size leaves a 3/4" center rail and 2-1/4" equal margins.

### Minimum routered drawer size

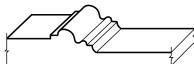
8-1/4" x 6-1/8"

Above minimum drawer size leaves a 1" center rail. Drawers feature reduced horizontal rails.

Grain is horizontal unless specified.

# N702





B200 | N702 | S01 Pictured in Aria

### Styles available



B200

### Minimum door sizes

B200 7-1/2" x 7-1/2"

Above minimum door size leaves a 3/4" center rail and 2" equal margins.

### Minimum routered drawer size

7-1/2" x 5-3/8"

Above minimum drawer size leaves a 1" center rail. Drawers feature reduced horizontal rails.

Grain is horizontal unless specified.

# N705





B200 | N705 | S01 Pictured in Latitude South

### Styles available



B200

### Minimum door sizes

B200 9-1/4" x 9-1/4"

Above minimum door sizes leave a 3/4" center rail and 2" equal margins.

### Minimum routered drawer size

9-1/4" x 7-1/8"

Above minimum drawer size leaves a 1" center rail. Drawers feature reduced horizontal rails Grain is horizontal unless specified.

### N101 N100







# N102



B600 | N102 | S04






Minimum routered drawer sizes

### 7-1/2" x 5-1/2"

Drawers feature reduced horizontal rails. Grain is horizontal unless specified.

# Shaker styles available









B644 Triple bead panel - French miter look

# **CRAFTSMAN SERIES**

# Classic Five Piece Doors.

Add the look of real wood to your next project. JB Cutting is pleased to announce our latest offering, Craftsman Series Five Piece Doors. These doors are environmentally friendly with mitered corners, giving a more attractive, elegant look to your designs.



Colors (in stock)

White Woodgrain

\*other profiles/colors available upon request

**Minimum Door Sizes** 

4741 6-3/8" x 6-3/8"



### Colors (in stock)

Chocolate Pear

Summer Flame

\*other profiles/colors available upon request

### Minimum Door Sizes

Minimum Size: 5-7/8" x 5-7/8"



### Colors (in stock)

White

Antique White

Chocolate Pear

\*other profiles/colors available upon request

### Minimum Door Sizes

Minimum Size: 5-3/8" x 5-3/8"



JB Cutting countertops are durable, seamless and affordable. With no need for edge banding, they're perfect for closets, office desktops, store fixtures and headboards. Your creations can be ordered in various shapes and color combinations.



- Countertops are available in 3/4" or 1" thickness with a white, black or raw back.
- Available in any 3DL color we offer.
- Outside corners have a 1/8" radius unless otherwise specified.
- All outside profiles are available except the S09.
- Please provide a detailed drawing.

# Glazing



### Pinstripe

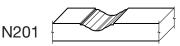
B200 | N400 | S01 Chocolate on Soft Ivory

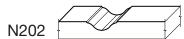


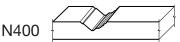
### Brushed

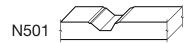
B200 | N400 | S01 Taupe on Soft Ivory

### Recommended profiles









# GIVE YOUR CABINETS THE LOOK OF FINE CRAFTSMANSHIP

Glazing is a hand-applied finish that adds depth, detail and visual texture to three-dimensional panels or our Craftsman Series of 5 Piece Doors. JB Cutting offers two different glazed options: pinstripe and brushed. Because this process is not automated, each panel is unique and therefore takes on the look of hand-crafted furniture.

Glazing can be applied to any 3DL or 5 piece component we offer. Please contact us for color combinations and profile suggestions.

Glazing extends the lead times. Please call for availability.




\* Only available in Chocolate and Onyx

### Brushed

- \* Taupe glaze best suited for lighter colors
- \* Chocolate and Onyx are recommended for darker colors





**PH** 586.468.4765 **FX** 586.468.4861

www.jbcutting.com





171 Grand Avenue, Mt. Clemens, MI 48043 **PH** 586.468.4765 **FX** 586.468.4861

Email doororders@jbcutting.com www.jbcutting.com